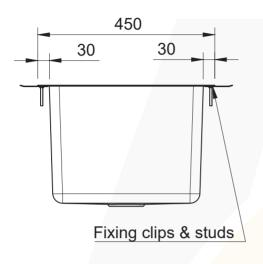


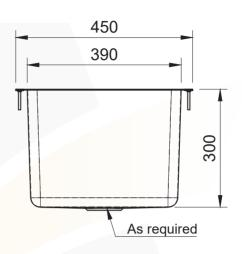


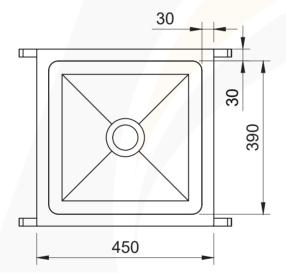


LABORATORY SINK











SKU CODE: ASS-LS

This quality custom made laboratory sink is manufactured from 1.2mm thickness and in 316 grade stainless steel. The sink can be dropped-in or undermounted to a wide range of benchtops.

SPECIFICATIONS:

- Made in 1.2mm
- 316 grade stainless steel
- Outlet position and length as required
- Fixing studs

USES:

- Aged / Health care
- Hospitals
- Schools/ Labs







SIGN-OFF FORM

			4	50	450
Company:			30	30	390
Name:			T		T
Phone:					300
Email:					
Purchase Order #:			Fixir	ng clips & studs	\ As required
Date:/				30	
Signature*:			9		
Quantity:				8	
Stainless steel grade: ☐ 304 (budget) ☐ 316					
			1	50	
ASS-LS (Laboratory Sink)					
Internal dimensions:	Length:	mm Width:	n	nm Depth:	mm
Flange size:	□ 25mm	□ 30 mm	Other: .	mm	
Outlet size:	□ 50mm	□ 90 mm			
Outlet position:	Centre OR				
	Custom:	mm from	Left / Righ	t to the centre of	the outlet AND
		mm from Rear to the centre of the outlet			
Internal Corners:	Square corners		☐ 25mm	Radius corners	
Applications	Domestic	Commercial			
Application:	Domestic	_ Commercial			
Fixing clips:	Yes	☐ No			

*By submitting this form you declare that the details provided in this Sign-Off Form are accurate and will be used to manufacture your product. In the event that incorrect details have been provided, Advance Stainless Steel will not be held liable for these errors. All custom made orders cannot be returned and are non-refundable. The lead time is between 10-15 working days plus delivery.